



Imaging Needs	Solutions
Extreme Low	• 75% peak QE combined with low noise
	electronics reveals the weak signals missed by
	industrial cameras
Light Imaging	
Light imaging	• Increased exposure time and binning enables
	detection of the faintest signals with deep
	sensor cooling
Rapid Find	• 50MHz two port readout delivers frame rate
	for finding, focusing and imaging samples
and Focus	
and rocus	Reduce photobleaching and phototoxicity on
	samples.
Flawless Images	• Intelligent Quantification provides advanced
	real-time FPGA algorithms to deliver better
	image quality



Field-of-view: Discover more, faster

The Retiga R6™: When Pixels Matter

Great instruments don't create great science, but they are essential to telling the story. Teledyne Qlmaging puts the right tool in your hands when the goal is fast, sensitive imaging and documentation in true plug-and-play fashion. With the Qlmaging Retiga R6, you get a 6.0 MP camera that fits more into your field of view. For time lapse, tile-and-stitch or stereo microscopy, the Retiga R6 will accelerate your discoveries.

The Retiga R6 is packed with advanced technical features that improve limits of detection and quantification. The camera generates large amounts of data, but handles it smoothly via the USB 3.0 interface.

Inside the R6 camera, Teledyne QImaging introduces Intelligent Quantification™ - on camera intelligence features that correct for defective pixels. Fast 50 MHz pixel digitization increases camera frame rate to give you the speed you need to handle all the pixels in the Retiga R6.

A great camera deserves great software for acquisition - it's the way you interface with your data. OcularTM is the all new imaging platform that's ready to become your go-to capture program.

Scientific cameras are the cornerstone of the highest performing imaging instruments in a lab. Through careful selection of image sensors and components, the R6 will redefine your expectations, even for routine applications. You will not find a more capable large FOV camera on the market for this price. Contact us to trial one today.



Retiga R6™ Specifications

CCD Sensor	
Sensor Type	Sony ICX-695 Scientific Interline CCD
CCD Array	2688 x 2200
Pixel Size	4.54µm x 4.54µm
Sensor Dimensions	12.5mm x 10mm (16mm diagonal)
Peak Quantum Efficiency	75% at 600nm
Full Well Capacity	>9,000e- single pixel (>20,000e- with on-chip binning)

Camera

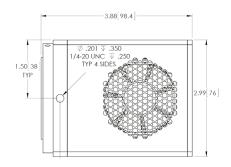
Digital Output	14-bit
Digitization Rate	USB3: 50MHz high frame rate
Read Noise (typical)	<5.5e- RMS
Frame Rate	7.1 fps (full resolution) 12.8 fps (binned 2x2)
Exposure Time Range	25µs - 60min
Supported Binning Modes	1x1, 2x2, 4x4, 6x6, 8x8, 12x12, 16x16
Dark Current Rate (typical)	0.0009 e/p/s at -12°C regulated
Sensor Cooling	-12°C stabilized at 22°C ambient Thermoelectric cooling with forced air
Intelligent Quantification Features	Defect correction (nearest neighbor) Dynamic Dark Frame subtraction

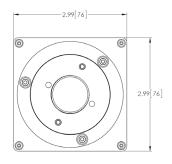
Interfacing

Computer Platforms/ Operating Systems	Windows 7 (64 bit), Windows 8 (64 bit), Windows 10 (64 bit) Refer to the Teledyne Qlmaging website for the latest list of minimum computer recommendations
Digital Interface	USB3.0
Triggering I/O Signals	Trigger In, Expose Out, End-of-Frame, Shutter Out
Supported Triggering Modes	Trigger First, Strobe, Bulb

Mechanical

Optical Interface	1", C-mount optical format
Mounting Hole Thread Size	1/4" - 20 thread, 4 sides
Camera Dimensions	98.4mm x 76mm x 76mm (length x width x height)
Weight	1.55lb, 0.72kg
Power Requirement	7.5V DC, 2.5A





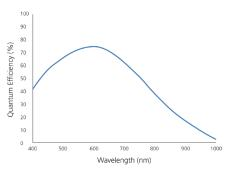
WHY RETIGA R6?

- 6.0MP incredible field of view
- Ideal camera for slide scanning, time-lapse, tile-and-stitch, stereo microscopy
- Proven technology built on Sony ICX695 sensor
- Feature rich cooled, fast focusing and Intelligent Quantification
- Ocular powerful and intuitive capture software
- Service unparalleled sales and support personnel
- Accelerate discovery fit more into each frame

Included

- Retiga R6 Scientific CCD Camera
- Power Supply
- USB 3.0 Cable
- Trigger Cable
- Ocular™ Imaging Software
- Access to SDK
- Two Year Limited Warranty

Spectral response



Note: Specifications are typical and subject to change

Ocular, Retiga, and Retiga R6 logo are trademarks of Teledyne Qlmaging Corporation. Teledyne Qlmaging is a registered trademark of Teledyne Qlmaging Corporation. Other brand and product names are the trademarks or registered trademarks of their respective owners and manufacturers.



